


Motor Series MTR9b

Reversible Synchronous Motor - 1000 RPM



Application

Reversible power drive for special purpose m/cs, actuators, pumps, label printing machines, medical and optical equipment, vending machines etc.

Design

The MTR9b reversing synchronous motor with parmanent magnet rotor The rotating field is produced with a phase-shift capacitor and double-stator with coils thus ensuring extremely quiet running and smooth operation. Long life is ensured by the ball bearings. Compared to normal parmanent magnet synchronous motor that operates on tin can principle, these motors are more efficient. At same time the temperature rise is significantly higher in this motor. MTR9b is operated with single-phase AC current.

The same motor version can be used at 50Hz and 60Hz.

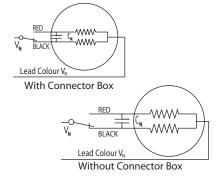
Standard Data

Motor type		Reversible synchronous		
Ambient temperature operation	°C	-15+55		
Ambient temperature storage	°C	-20+100		
Thermal class	°C	120		
Motor speed	rpm	1000 @ 50 Hz		
Mounting		any position		
Standard motor voltages	V	24, 110, 220 (others on request)		
HVT		2.0 KV (motor voltage>40V) or 0.6 KV (motor voltage<40V) for 1 min.		
Weight	gm	750		
Temperature rise over ambient	°C	80 max.		
Rotor shaft		Steel, ground and polished		
Bearings		Ball Bearing		
External dimensions		sqr 64 x 104 mm		

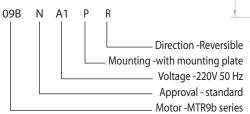
Techinical data

Rated voltage V _N	V	24	110	220			
Operation capacitor (50 Hz)C _N	μF/VAC	48/50	2.5/250	0.6/400			
Operation capacitor (60 Hz)C _N	μF/VAC	48/50	2.5/250	0.6/400			
Lead colour (V _N)		Blue	White	Yellow			
Tolerance of voltage	%	-10+15% of rated voltage					
Duty cycle	%	100					
Rated frequency	Hz		50		60		
Power output at rated voltage	W		10.1		11.3		
Speed	rpm		1000		1200		
Running torque at rated voltage	gm-cm		960		900		
Power consumption at rated voltage	W		20.7		23.7		
Detent torque	gm-cm	340					

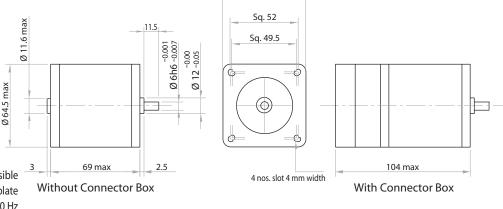
Connection Diagram



Ordering Data



Motor Drawing



Sq. 64.5 max

26 www.mechtex.com