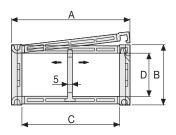
SR545

Circular Nylon Cable Chain with openable frames

Inner height (D) 46 mm

Double share Sideband & Frame construction with large anti-friction single-pin.

Frames openable from inner radius.



C

mm

100

mm

46

R

mm

100

В

mm

62

mm

123

Separator			
- Unassembled	Part.no S445UF		
- Assembled	Part.no S445UFMC		
Pin			
	Part.no PG545		

Chain

Part Number

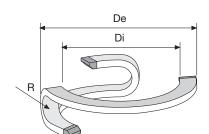
SR545SI100100

760

Technical characteristics

Speed	180°/s
Acceleration	180°/s²

For higher requirements please consult our technical dept.



R	Di	De
mm	mm	mm

485

Weight/pitch

kg

0,200

100

Length of Chain			
	Chain	Degrees	No
	Part Numbers	of Rotation	of Pitches
	SR545	90	14
	SR545	180	18
	SR545	270	22
	SR545	360	27





Steel End Brackets

The end brackets set, containing two steel plates screwed to the links, allows the two ends of the chain to be attached to the equipment. The end brackets are installed in one position offering the possibility of attaching the chain externally. (Fig. A)

Support Guide

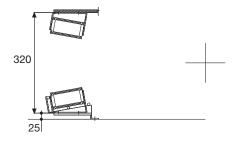
For correct functioning of the chain it is necessary that the installation is done in a specific position.

For this reason Brevetti Stendalto has observed and created a support guide which can do this. (Fig. B)

For particular applications it is possible to create support guides with attachment plates and special dimensions.

Serie Robot

SR545
Circular Nylon Cable
Chain
with openable frames



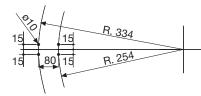


Fig. A

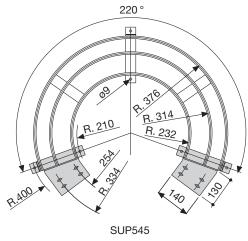


Fig. B

Steel End Brackets Part Numbers

Complete Set Assembled	
Chain	End Brackets
Туре	Set
SR545	A545KM

Complete Set Unassembled	
Chain	End Brackets
Туре	Set
SR545	A545K

For applications with rotations exceeding 200° it is necessary to use the appropriate accessories for supporting the cable chain. (see page 28).